


# **Get the look.** The Block 2021



Discover how you can recreate some of your favourite looks from the show using the versatile beauty and natural strength of brick!









CSR

# Get the look from The Block with PGH Bricks

Bricks remain forever and are the perfect building material for creating your ideal home, not only for their durability and versatility but for their style, sophistication and timelessness.

The Block 2021 showcased a variety of design styles from Classic to Contemporary, Luxury to Hamptons and Federation style to Mid-Century Modern.

No matter what style of home or look you wish to achieve, the versatility of brick is guaranteed to bring your home to life!

# Contents

Introduction02	
Key themes 04	
Style Guide06	
House trends 08	

(i) Where you see this symbol, click for information.













### Themes


# **Brick fencing**

PGH Brick fencing took centre stage this season ensuring the contestants' homes' unique looks could be seen right from the moment you walk up to the house. By combining a variety of bricklaying patterns, different colours and textures, the teams showcased a variety of timeless brick looks.





Tanya & Vito's Front Fence. Product: Morada - Blanco Bond Pattern: Stretcher Bond, Hit & Miss Mortar: Off-White Joint: Raked





Ronnie & Georgia's Wine Cellar. Product: Manhattan - East Hampton Facings Bond Pattern: Herringbone Mortar: Off-White Joint: Flush


# Make a statement

Choosing to use brick allows you to create truly timeless interiors and exteriors that can seamlessly span across any style.

Tanya & Vito created a beautiful statement brick fireplace in their living and dining room, that perfectly blends with the Mid-Century feel of their house.

Brick can also be used to create a variety of interesting architectural features, like Ronnie & Georgia's gorgeously textured flooring patterns in their wine cellar.





# Key themes

A timeless and always modern building option, brick blends beauty, form and function, with the unique ability to meet any design aesthetic - from Classical right through to Contemporary. We loved how the teams on The Block this year used the colour, strength and texture of brick in different aspects of their builds to bring their homes to life.

Not everyone can name their personal style, but most people recognise it when they see it. Discover your Style with PGH Bricks.

(i) Click here to explore the Style Guide.

# **Inside & outside spaces**

Using brick allows you to create seamless design flows between indoor and outdoor spaces, creating cohesive areas that perfectly mesh with the quintessential Australian lifestyle. On this season of The Block, Ronnie & Georgia used our Manhattan East Hampton brick facings as flooring in their wine cellar and as a stunning outdoor feature wall and beside the pool.



Ronnie & Georgia's Back Garden. Product: Manhattan - East Hampton Facings Bond Pattern: Stretcher Mortar: Off-White Joint: Flush

Bond Pattern: Stacked Mortar: Off-White Joint: Round Ironed

# **Brick paving**

Mitch & Mark created a stunning front entertaining area, garden path and front paving with our Manhattan Tribeca raw and recycled bricks.

The possibilities with brick are infinite and you definitely don't have to stick to the conventional walls and fencing.



# Which Style are you?

Whether you are building or renovating, the PGH Style Quiz will help you identify your unique style and express it with confidence in your home, from the outside all the way in.

Not sure if you want a Hamptons At Home look? Perhaps some Painted Whites? Or something a little more Dark & Stormy? Building can be overwhelming and it's difficult to know where to start with so many decisions to make.

Take the PGH Style Quiz today, explore your style and unlock the endless possibilities of building with brick.

(i) Click here to take the PGH Style Quiz.

### **New Neutrals**

Minimal, timeless and organic, New Neutrals epitomises effortless style. Adding glowing ambience to any home. Its warm palette provides design flexibility that defines architectural interior and exterior features with ease.



# **Grey All The Way**

Strong, simple and versatile, Grey All The Way blends style and function with ease. Equally at home in a modern setting as it is in a period home, it is a timeless yet contemporary scheme that is easy to apply and beautiful to live with.



# Dark & Stormy

The perfect foundation for a modern environment, Dark & Stormy encompasses a wide spectrum of moody shades that invigorates interiors and exteriors for a sense of drama that is anything but sombre.



# **Modern Industrial**

Brave, raw and honest in spirit, Modern Industrial's clean lines and edgy finishes are the very definitions of cool contemporary living. Embodying a strong utilitarian aesthetic, Modern Industrial honours natural building materials.



# Hamptons At Home

Fresh, crisp and classic, Hamptons At Home expresses the Australian way of life. Embodying a warm and pared-back sensibility with a fresh, invigorating palette, Hamptons At Home beautifully brightens and enlivens any home and garden.



# Natural Habitat

Authentic, calming and positive, Natural Habitat offers a palette of nature-inspired hues of warm browns, soft forest greens and gentle neutrals. Natural Habitat is a relaxing palette steeped in nature that provides connectivity and inherent simplicity.



# Warm Earth

The intrinsic flexibility of Warm Earth's strong confident palette means it can be applied to many styles of architecture. Its grounding shades provide a sense of calm and imbue a sophisticated yet understated aesthetic.



# Luxury Noir

Allow your home to take a sophisticated textural turn with Luxury Noir. Its rich opulent palette sets the scene, delivering true glamour to any space that is cutting-edge yet warm and inviting,



# **Painted Whites**

Cool, calm and dynamic in a palette of sun-washed whites, creams, mist and barely-there blues, Painted Whites is a modern refresh for any interior or exterior with its tranquil alabaster palette with fresh, natural, cream-toned bricks.



House 1.

# **Ronnie &** Georgia

The Classic and Contemporary style of House 1 features our Manhattan East Hampton brick in 4 areas of the build - inside as cellar flooring, pool feature wall, garden retainer and lastly an impressive 50m<sup>2</sup> front fence! The continuity Ronnie & Georgia achieved by using the same brick inside and out creates a stunning pared-back and sophisticated final look.

Style: Painted Whites Modern Industrial











Ronnie & Georgia's Brick Fencing. Product: Manhattan - East Hampton Bond Pattern: Stretcher Mortar: Off-White Joint: Flush



**Featured Brick:** 

East Hampton Manhatte



"I am in Provence.

This is incredible!"





Beach Coastal Hamptons



# Complete the look with Monier Roofing:

Salt Spray Concrete Horizon



Complete the look with i Cemintel Edge Cladding.

Shaynna



Product: Manhattan - East Hampton Facings Bond Pattern: Stretcher Mortar: Off-White Joint: Flush Location: Back garden feature wall and pool area



# Get the look with these products:

Stone Foundations



Washed White Coastal Hamptons



Graphite Flemente



Monsoon Dark and Stormy



Ceniza Morada



Nero Morada



Wild Rice Concrete Horizor



Barramundi Concrete Horizon



Sambuca Concrete Horizon



## House 2.

# Mitch & Mark


Mitch & Mitch inspired us with a modern take on their Federation Style home. Their front pavers created raw authenticity and understated contemporary styling with a neutral colour scheme for their front facade, contrasted with our tumbled Manhattan Tribeca bricks. The intrinsic flexibility of a warm terracotta brick brings bold confidence to the exterior look.

Style: New Neutrals Warm Earth











# **Featured Brick:** Tribeca Manhatta











Complete the look with Cemintel Weatherboards. i

# Get the look with these products:



# Complete the look with Monier Roofing:

Concrete Elabana





Copper Glow







**Leura** Highlands



Chilli Concrete Elabana



Barramundi Concrete Horizon



Sambuca Concrete Horizon




# House 3.

# Tanya & Vito

Staying true to the Mid-Century feel of their house, Tanya & Vito created a beautiful connection between indoor and outdoor spaces by featuring the same PGH brick internally, in lightweight facings for their internal feature and solid brick for their external fencing.

Style: New Neutrals Natural Habitat







Tanya & Vito's Front Fence. Product: Morada - Blanco Bond Pattern: Stretcher Bond, Hit & Miss Mortar: Off-White Joint: Raked



# Product: Morada Blanco - Linear Facings Bond Pattern: Stacked Mortar: Off-White

# **Featured Bricks:**

Blanco - Linear Facings Morada

Blanco

Morada

í





 Marker 199

Ares Morada

i

i







Concrete Atura




Complete the look with Cemintel Edge Cladding. Salt Spray







Joint: Round Ironed Location: Living & Dining





# Get the look with these products:

Whispering White Pure Linens



Ares - Linear Morada



Crinkled White Pure Velvets



Jarosite Elements



Frost Naturals



Silica Foundations



# Complete the look with Monier Roofing:

Wild Rice Concrete Atura



Aniseed Concrete Horizon



Caraway Concrete Horizon



House 4.


# Josh & Luke

Distinct in character and classic in style, the painted brick look offers infinite possibilities and fits beautifully with any architectural style. Josh & Luke went with our rumbled bricks for their feature front fence, painted white. Our top tip consider the tactility of the brick texture before painting; smooth or rough, the natural texture and beauty will shine through!

Style: Painted Whites Luxury Noir











# **Featured Brick:**

**Rumbled Common** Painted White

Paint Grade Common Painted White



(i)

(i) Complete the look with Hebel autoclaved aerated concrete render.



# Complete the look with Monier Roofing:

Barramundi Concrete Atura





# Get the look with these products:

Wire-Cut Brick Painted White



Smooth Brick Painted White



**Double Height Brick** Painted White



Sambuca Concrete Atura



Barramundi Concrete Horizon



Sambuca Concrete Horizon





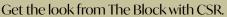
# iDESIGN by csr

### Dream it. Design it. Build it.

Visualise your dream home online with iDesign by CSR. iDesign enables you to mix and match PGH bricks with Monier roof tiles, fascia, gutter trims and even garage door colours to help you visualise the exterior of your home.



**Click here** to visualise your home with iDesign by CSR.



If you're planning a new build or major renovation, this is your guide on how to incorporate the best possible building materials for a beautiful, sustainable and comfortable home.



Click here to explore CSR Dwelling.



# Explore the hub.

For design inspiration from The Block and beyond, don't forget to checkout our hub! You'll find lots of great tools and guides that will help you on your journey, such as iDesign by CSR, Style Quiz and Colour Consultation hub.

Click information or visit pghbricks.com.au/theblock

Clay bricks are made from naturally occurring minerals. Variations in colour, texture, and size are natural characteristics of clay products and production variations can occur from batch to batch. Colours shown are indicative only and should not be used for final selection. © Copyright PGH Bricks & Pavers Pty Limited – all rights reserved 2021. PGH™. PGH Bricks & Pavers™ are registered trademarks of PGH Bricks & Pavers Pty Limited in Australia, other countries or both.



Click here to find out more about the bricks featured on The Block 2021.

We love to see how you use PGH bricks! Follow us on social and tag your project using #MyPGHBrickHouse





